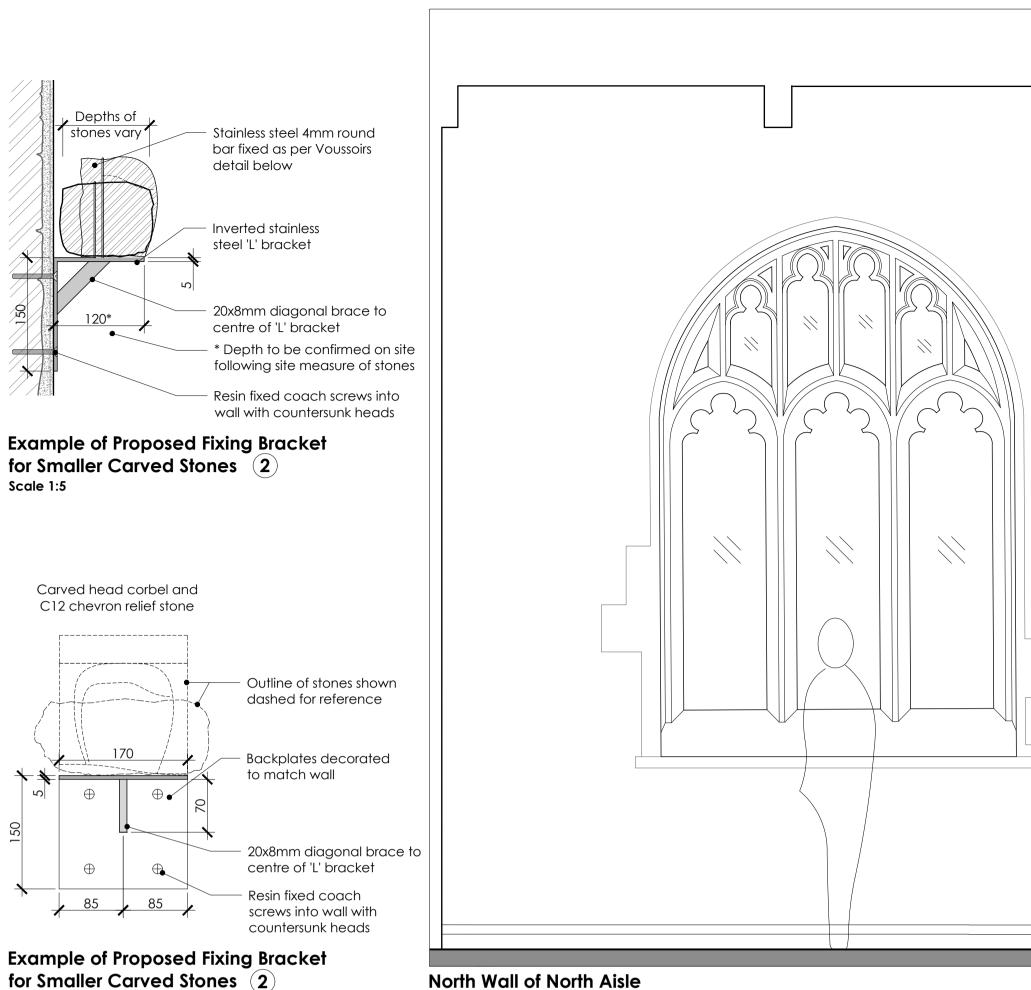


Example of Proposed Inverted Fixing Bracket for 2no. C12 Capitals (3)Scale 1:5



North Wall of North Aisle Scale 1:20

Example of Proposed Fixing Bracket

Example of Proposed Fixing Bracket

for Gravestones (4)

Scale 1:5

for Voussoirs (1)

Scale 1:5

Front face of stones to align

with countersunk heads

Stainless steel 'L' bracket

Brushed stainless steel 'L' bracket

fixed back to wall - nominal

Resin fixed coach screws into

wall with countersunk heads

dimensions: 100mm(h)x

25mm(w)x60*mm(d)

Outline of stones shown

Backplates decorated to

match wall

diagonal

bracket

brace to 'L'

Fixings as detailed

Elevation of Proposed Inverted Fixing

Bracket for 2no. C12 Capitals (3)

Scale 1:5

2no. 20x8mm

dashed for reference

Depths of

stones vary

bracket 'tucked over' top of

8mm dia. stainless steel studs

lateral movement (snug fit)

25mm(w)x90*mm(d)

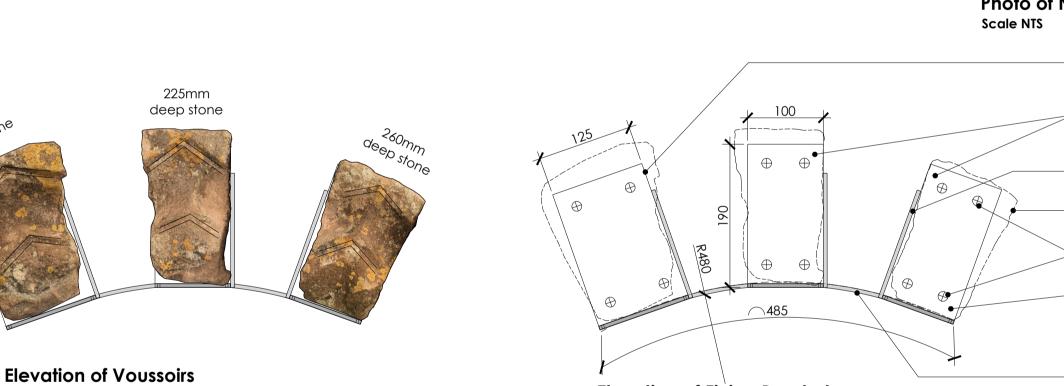
Locating bolt to rear of

gravestone fitted on site to

suit individual stone depths

resin-fixed into wall to prevent

25mm(w)x90*mm(d)



- 4nr C17 Gravestones mounted

stainless steel support brackets

located discretely behind and

fixed into the west wall - refer

to details below.

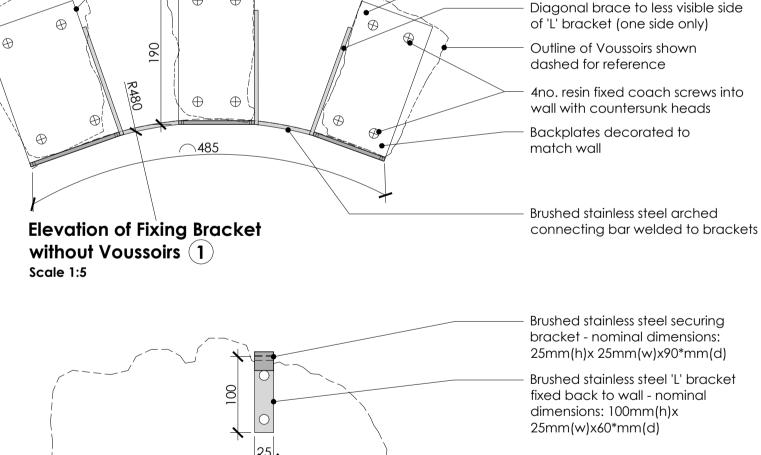
directly to wall on individual

and Fixing Bracket 1



Elevation of Gravestone and Fixing Bracket (4) Scale 1:5

Scale 1:5



Brushed stainless steel securing bracket - nominal dimensions: 25mm(h)x 25mm(w)x90*mm(d) Brushed stainless steel 'L' bracket fixed back to wall - nominal dimensions: 100mm(h)x 25mm(w)x60*mm(d) 8mm dia. stainless steel studs resin-fixed into wall to prevent lateral movement Outline of gravestone shown dashed for reference x 25mm(w)x90*mm(d) NOTE: * Overall depth to vary accordingly

benjamin + beauchamp architects Itd accept no liability for any expense, loss or damage of whatsoever nature and however arising; from any variation made to this drawing; or in the execution of the work to which it relates, which has not been referred to them and their approval obtained. p:\east harptree - st laurence - 0321\drawings, photos & graphics\b2 drawings\drawing board\0321.p.105 proposed internal elevation.dwg Display areas Plan Scale 1:200

© This Drawing is the copyright of benjamin + beauchamp architects Itd.

All dimensions to be checked on site by contractor and not scaled from this drawing.



Photo of North West Corner / Proposed Display Areas

Brushed stainless steel brackets

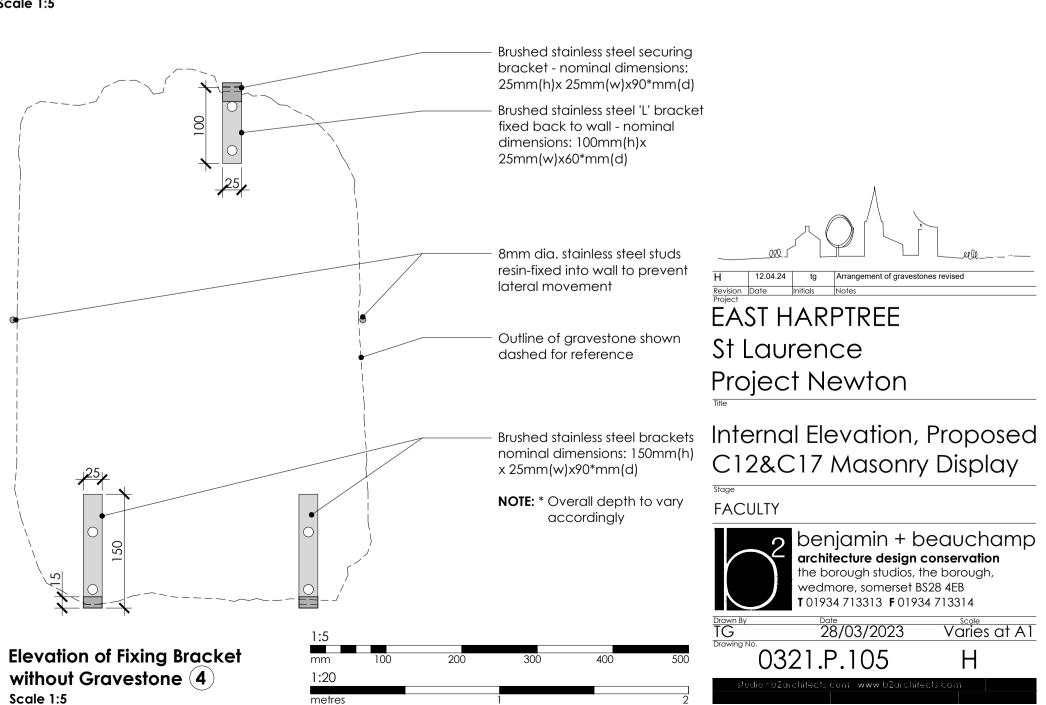
Brushed stainless steel brackets

nominal dimensions: 190mm(h)x

135mm(w)x290mm(d)

100mm(w)x290mm(d)

nominal dimensions: 190mm(h)x



12.04.24 tg Arrangement of gravestones revise Revision Date Initials Notes EAST HARPTREE St Laurence

Project Newton

C12&C17 Masonry Display

FACULTY



benjamin + beauchamp architecture design conservation the borough studios, the borough, wedmore, somerset BS28 4EB **T** 01934 713313 **F** 01934 713314 Varies at A1 28/03/2023

0321.P.105